

Chris Rasmussen, Ph.D. Eco Mainstream Contracting, LLC

August 28, 2017 for the

2017 MSHCP Annual Project Progress Report Symposium

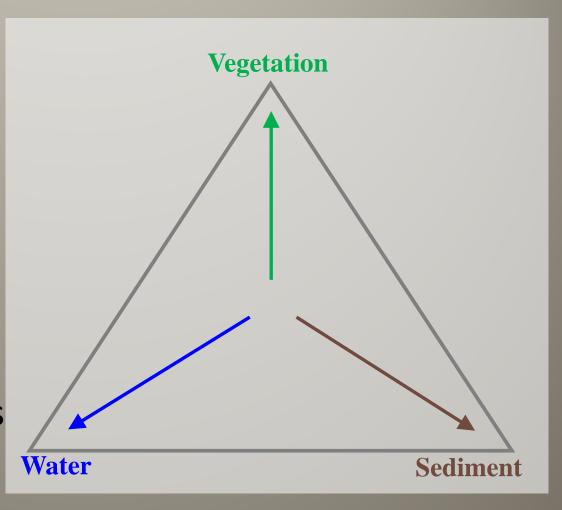
#### Outline


- Physical form and function
- River processes that make (and unmake) habitats
- Climate change
- Resilience



### Physical Function – Brown, Green, Blue

- Three co-equal components
- Always changing
- Points more simple;
   center more diverse
- Interplay creates
   channels,
   floodplains, habitats
   for fish and wildlife





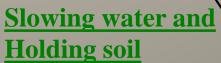


Wood

Roots

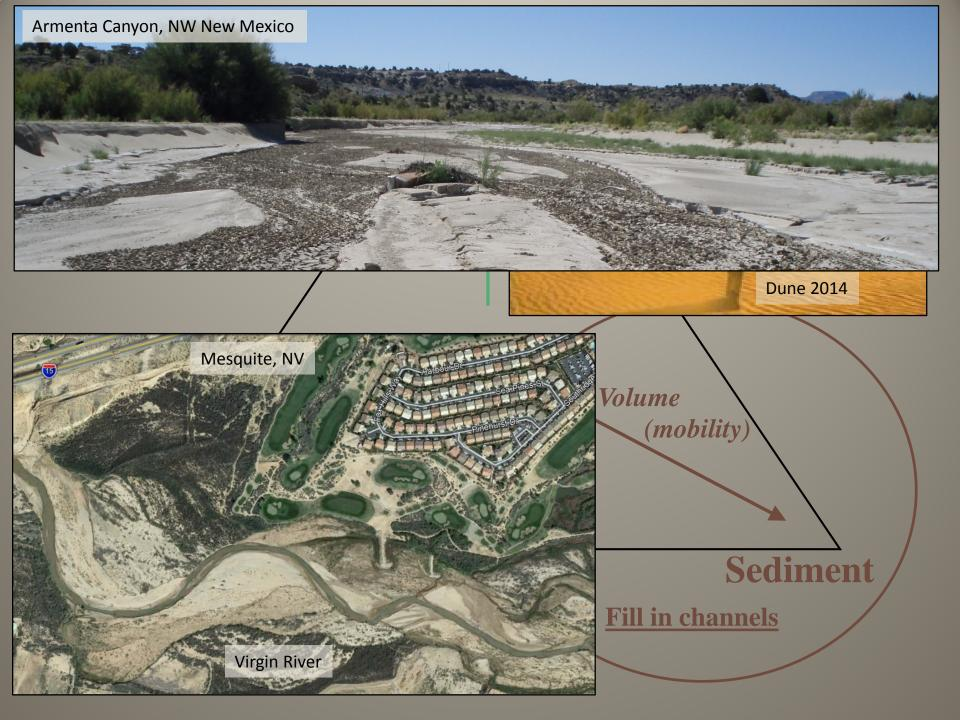
Roughness



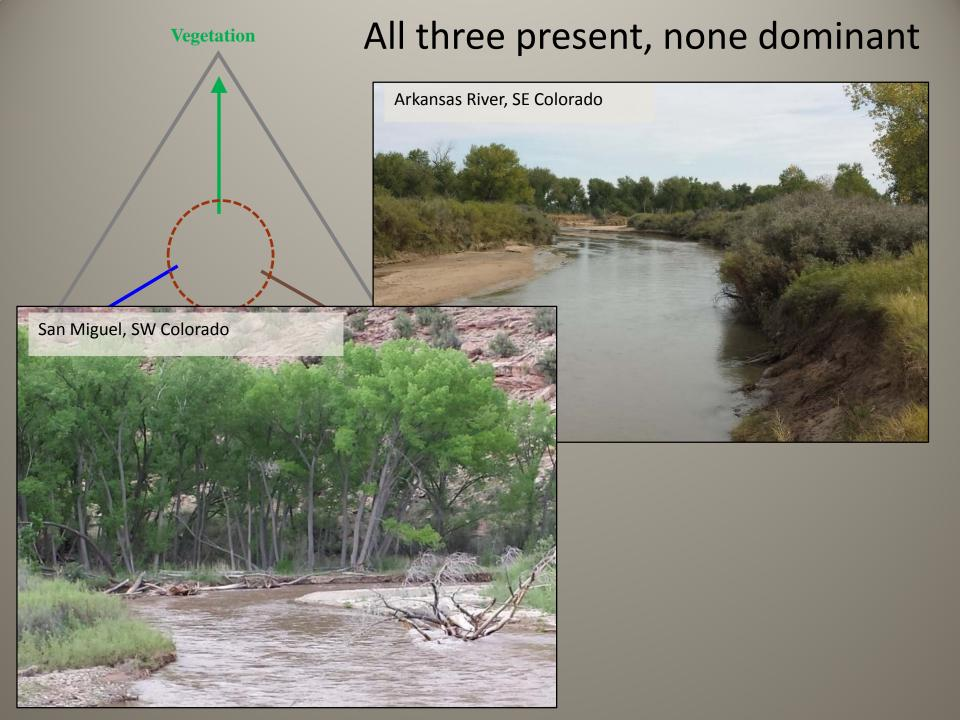






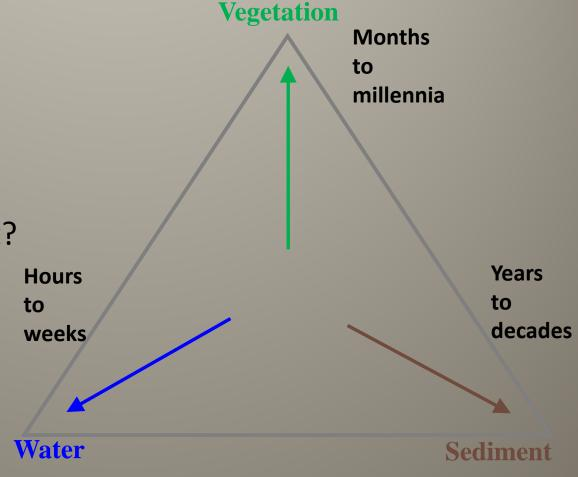







### Physical Function – Brown, Green, Blue

- Which is in control and why?
- Always changing
  - When does it change?
  - Seasonal, big event?
  - How much?
- 'Tug-of-war'
  - 'Pull' then relax
  - Length of 'pull'





### Sediment




#### Water







# Vegetation



## Changing Times – Climate

- In Nevada by 2100\*
  - Temperatures up
     3-4° F in spring and fall;
     5-6° F in summer and winter
  - Heat waves
  - Less precipitation in summer (~10%), more in other seasons (15-40%)
  - More frequent El Nino years
  - Erratic summer precipitation
  - Feast AND Famine



\*Parra, N., Williamson, S., Ruth, M., Ross, K. and Irani, D 2008. Economic Impacts of Climate Change on Nevada: A Review and Assessment Conducted by The Center for Integrative Environmental Research, University of Maryland.


#### On the Ground

- What about the Brown, Green, and Blue of Clark County?
  - More floods
  - Heat tougher on native vegetation
  - More wildfires
  - More sediment moving
  - More weeds



# **Building Resilience**

- Think MESSY
  - Vegetation structure
  - Topography
  - Channels
  - Debris
- Think DIVERSE
  - Vegetation species
  - Age classes
  - Surfaces
  - Channel types
- Think ADEQUATE
  - Bridges
  - Culverts
  - Dams
  - Storm water runoff






Physical Function

- Change Over

Time



Vegetation

